

Disc Harrows





The Royal Treatment



Quality Disc Harrows

Quality is an important word at King Kutter. It's who we are. It's what we do. It's the equipment we build. Landscapers, Nursery Owners, Farmers, and Homeowners can get the job done fast, and do a job they can be proud of with a Disc Harrow from King Kutter.

Tough field conditions demand a tough King Kutter Disc Harrow. We have three styles to choose from, the quick hitch compatible Angle Frame and Box Frame Disc Harrows and the XB Sub-Compact Angle Frame Disc Harrow. Our Discs are built with the quality and features that will help turn your "dirt" into fertile "soil" for growing grass, vegetables, flowers, or any number of plants. Choose combination blades (notched front & smooth rear) for most applications. King Kutter Disc Harrows are also available with notched blades (front & rear) to manage heavy plant residue. King Kutter Disc Harrows are rugged. Heavy blades, precision bearings, tough angle frames or durable box frames and working widths of 4 1/2' to 7 1/2', ensure King Kutter has the right Disc Harrow for you.



Box Frame Construction



Angle Frame Construction

XB Sub-Compact Mode

25.50 [25.50] [25.50] [25.50] [25.50] [25.50] [25.50] [2



XB Sub-Compact Angle Frame Disc



Limited Cat. I, 3-pt hitch, 16 blades,14" diameter,

Notched blades (front & rear). Horsepower range: Up to 25



Angle Frame Discs



King Kutter's Angle Framed Discs are field-tested and built to last. They are quick hitch compatible, available in two disc blade sizes (16" or 18"), two disc blade styles (notched or smooth), and widths of (4-1/2', 5-1/2', & 6-1/2').

Quick Hitch Compatible

Choose from three sizes:

4 1/2' Angle Frame Discs - 12 blades, 16" diameter combination blades (notched front & smooth rear), or notched blades (front & rear), quick hitch compatible. (Model: 16-12-G-C & 16-12-G-N)

5 1/2' Angle Frame Discs - 16 blades, 16" or 18" diameter combination blades (notched front & smooth rear), or notched blades (front & rear), quick hitch compatible. (Model: 16-16-G-C, 16-16-G-N, 18-16-G-C, & 18-16-G-N)

6 1/2' Angle Frame Discs - 20 blades, 16" or 18" diameter combination blades (notched front & smooth rear), or notched blades (front & rear), quick hitch compatible. (Model: 16-20-G-C, 16-20-G-N, 18-20-G-C, & 18-20-G-N,)





Bolt Style Gang Adjustment



Combination Blades



Excellent Soil Finish

2575] [2575] [2575] [2575] [2575] [2575] [2575]



Box Frame Discs



King Kutter's Box Frame Discs are heavy duty discs that are built to last. Available in two blade sizes 18" or 20", and widths of 5-1/2', 6-1/2', & 7-1/2'. Two disc styles are available, notched or combination (notched front & smooth rear). All Box Frame Discs are Cat. I quick hitch compatible uick Hitch Compatible

Choose from three sizes:

5 1/2' Box Frame Discs - 16 blades, 18" diameter, combination blades (notched front & smooth rear) or notched blades (front & rear), quick hitch compatible. (Model: 18-16-G-CBF & 18-16-G-NBF)

6 1/2' Box Frame Discs - 20 blades, 18" or 20" diameter, combination blades (notched front & smooth rear) or notched blades (front & rear), quick hitch compatible. (Model: 18-20-G-CBF & 18-20-G-NBF, 20-20-G-CBF & 20-20-G-NBF)


7 1/2' Box Frame Discs - 24 blades, 18" or 20" diameter, combination blades (notched front & smooth rear) or notched blades (front & rear), quick hitch compatible. (Model: 18-24-G-CBF & 18-24-G-NBF, 20-24-G-CBF & 20-24-G-NBF)



Easy Gang Angle Adjustment



Sealed Bearings





Heavy Duty Box Frame

Disc Harrow Specifications

	10.10.0.005	40.40.0 NDF	10.00.0.005 /00.00.005	40.00.0.1105.400.00.0.1101
Model	18-16-G-CBF	18-16-G-NBF	18-20-G-CBF / 20-20-G-CBF	18-20-G-NBF / 20-20-G-NBI
Size	5 1/2' Box Frame Disc	5 1/2' Box Frame Disc	6 1/2' Box Frame Discs	6 1/2' Box Frame Discs
HP Range	25 - 45	25 - 45	25 - 60	25 - 60
Approx. Weight	764 lbs.	735 lbs.	857 lbs. / 909 lbs.	823 lbs. / 874 lbs.
Performance				
Working Width	5' 6"	5' 6"	6' 6"	6' 6"
Working Depth*	6" - 8"	6" - 8"	6" - 8" / 7" - 9"	6" - 8" / 7" - 9"
No. of Disc Blades	16	16	20	20
Disc Blade Spacing	7"	7"	7"	7"
Disc Blade Diameter	18"	18"	18" / 20"	18" / 20"
Blade Description	Notched Front, Smooth Rear	Notched	Notched Front, Smooth Rear	Notched
Construction				
Hitch	Cat. I	Cat. I	Cat. I	Cat. I
Quick Hitch Compatible	Yes	Yes	Yes	Yes
Frame	3" Square tubing	3" Square tubing	3" Square tubing	3" Square tubing
Bearings	Sealed, Ball	Sealed, Ball	Sealed, Ball	Sealed, Ball
Gang Angle Adjustment	Bolt	Bolt	Bolt	Bolt
Gang Axle	1" Square	1" Square	1" Square	1" Square

Model	18-24-G-CBF / 20-24-G-CBF	18-24-G-NBF / 20-24-G-NBF	14-16-N-XB	16-12-G-C / 16-12-G-N
Size	7 1/2' Box Frame Discs	7 1/2' Box Frame Discs	5' XB Angle Frame Disc	4 1/2' Angle Frame Discs
HP Range	25 - 60	25 - 60	Up to 25	17 - 30
Approx. Weight	863 lbs. / 1012 lbs.	830 lbs. / 985 lbs.	418 lbs.	405 lbs. / 401 lbs.
Performance				
Working Width	7' 6"	7' 6"	5'	4' 6"
Working Depth*	6" - 8" / 7" - 9"	6" - 8" / 7" - 9"	4" - 5"	5" - 7"
No. of Disc Blades	24	24	16	12
Disc Blade Spacing	7"	7"	7"	7"
Disc Blade Diameter	18" / 20"	18" / 20"	14"	16"
Blade Description	Notched Front, Smooth Rear	Notched	Notched	Notched Front & Smooth Rear / Notched
Construction				
Hitch	Cat. I	Cat. I	Limited Cat. I	Cat. I
Quick Hitch Compatible	Yes	Yes	No	Yes
Frame	3" Square tubing	3" Square tubing	Anglo	Anglo

Hitch	Cat. I	Cat. I	Limited Cat. I	Cat. I
Quick Hitch Compatible	Yes	Yes	No	Yes
Frame	3" Square tubing	3" Square tubing	Angle	Angle
Bearings	Sealed, Ball	Sealed, Ball	Greaseable	Greaseable
Gang Angle Adjustment	Bolt	Bolt	Bolt	Bolt
Gang Axle	1" Square	1" Square	1" Square	1" Square

Model	16-16-G-C / 16-16-G-N	18-16-G-C / 18-16-G-N	16-20-G-C / 16-20-G-N	18-20-G-C / 18-20-G-N
Size	5 1/2' Angle Frame Discs	5 1/2' Angle Frame Discs	6 1/2' Angle Frame Discs	6 1/2' Angle Frame Discs
HP Range	17 - 35	17 - 35	20 - 40	20 - 40
Approx. Weight	466 lbs. / 460 lbs.	502 lbs. / 497 lbs.	529 lbs. / 524 lbs.	592 lbs. / 567 lbs.
Performance				
Working Width	5' 6"	5' 6"	6' 6"	6' 6"
Working Depth*	5" - 7"	6" - 8"	5" - 7"	6" - 8"
No. of Disc Blades	16	16	20	20
Disc Blade Spacing	7"	7"	7"	7"
Disc Blade Diameter	16"	18"	16"	18"
Blade Description	Notched Front & Smooth Rear /			
	Notched	Notched	Notched	Notched
Construction				
Hitch	Cat. I	Cat. I	Cat. I	Cat. I
Quick Hitch Compatible	Yes	Yes	Yes	Yes
Frame	Angle	Angle	Angle	Angle
Bearings	Greaseable	Greaseable	Greaseable	Greaseable
Gang Angle Adjustment	Bolt	Bolt	Bolt	Bolt

^{*}Specifications also available at www.kingkutter.com.

Gang Axle

1" Square


King Kutter Inc.

1" Square

PO Box 1200 Winfield, AL 35594


205.487.3202

www.kingkutter.com





1" Square



1" Square

^{*}Weights are for products only. Does not include packaging material.

^{*}Working Depth can vary with soil type and conditions.